

AIR PREPARATION UNITS

FRCLM with Internal Autodrain Series FRCLM1A

Cat No FRCLM1A - 01 - A

FRCL MODULAR WITH INTERNAL AUTODRAIN - 3/8, 1/2, 3/4, 1"

Individual Filter - Regulator Combination & Lubricator units easily removable / mountable without disturbing the pipe line

Features

- □ Modular type for easy and fast maintenance
- Suitable for wall mounting
- □ Filter Bronze filtering element
 - Separator and shield for efficient moisture separation

Internal Autodrain - Float type, no electrical connections required.

- Manual drain is also provided / possible.
- Provision for drain tube connection, to take the
 - condensate away from the unit, to keep the working area clean.
- Regulator Diaphragm operated, relieving type
 - Pressure compensated by balanced poppet
 - Flow compensated (with venturi) for faster response.
 - Non raising ' Press to lock ' adjusting knob for locking at any set pressure
- Lubricator
- Fog / Mist type Lubricator
- Fine adjustment of lubrication
- Lubrication proportional to flow
- Steel bowl guard, bayonet type on FRCLM14, FRCLM15 & FRCLM17 models
- Good flow and regulating characteristics

Technical Specifications

Model	FRCLM14A	FRCLM15A	FRCLM17A	FRCLM17A						
Medium	Compressed air									
Port size	G3/8	G1/2	G3/4	G1						
Pressure gauge port size	G1/8	G1/8	G1/4	G1/4						
Flow rate [@] (Its / min)	1250	2800	3500	4000						
Operating pressure (bar)	2 - 10									
Regulating pressure range [#] (bar)	0.2 - 2, 0.2 - 4, 0.5 - 7, 0.5 - 10 (Standard)									
Ambient / Medium temperature	5° - 50° C									
Filteration [#] (µm)	1, 5, 25, 40 (standard), 50, 100									
Min operating flow (Its / min)	40	45	50	50						
Bowl capacity FRC (ml) (at maximum condensate level)	32	44	165	165						
Bowl capacity Lubricator (ml) (at maximum condensate level)	57	152	200	200						
Recommended oil	ISO VG 32 (Servo System 32)									
Bowl material	Polycarbonate									
Installation	Vertical (as shown in the picture)									
Materials of construction	Aluminium, Bronze, Brass, Steel, Acetal, Polycarbonate, SS, Nitrile									
Optional accessories *	Pressure gauge									
Weight (Kg)	1.31	2.49	4.23	4.12						

(a) Supply pressure 7 bar , Set pressure 6 bar , Pressure drop $\Delta p = 1$ bar (For standard models)

For details see " How to order "

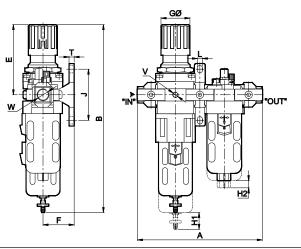
For details refer optional accessories Cat No APA - 01 - C



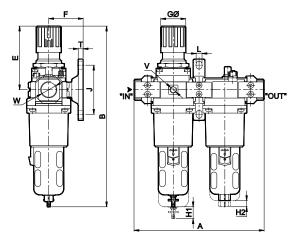
AIR PREPARATION UNITS

FRCLM with Internal Autodrain Series FRCLM1A Cat No FRCLM1A - 01 - A

Model FRCLM14...A, FRCLM15...A



Model FRCLM17...A



Model	w	v	Α	В	Е	F	GØ	J	L	т	H1	H2
FRCLM14A	G3/8	G1/8	182	272	95	45	40	70	7	7	55	45
FRCLM15A	G1/2	G1/8	220	335	125	55	51	90	9	9	80	45
FRCLM17A	G3/4	G1/4	270	370	130	70	51	100	12	10	80	45
FRCLM17A	G1	G1/4	270	370	130	70	51	100	12	10	80	45

Precautions

- 1. Note the direction of flow before installation and connect piping accordingly.
- 2. Flush pipings for dirt, dust, rust and other foreign particles.
- 3. Install in clean atmosphere.
- 4. Nipples of taper threads (R) to be used with teflon tape. Ensure teflon tape doesnot enter the unit during tightening. Nipples of straight threads (G) to be used with sealing washer.
- 5. Polycarbonate bowls may get damaged and possibly fail if exposed to synthetic oils, thinner, solvents, trichloroethylene, kerosene or other aromatic hydrocarbons.

Pressure Setting

Pull the knob and adjust by turning the knob clockwise to increase the pressure. Push the knob back to its locked position. (Turning the knob counter clockwise will reduce the pressure)

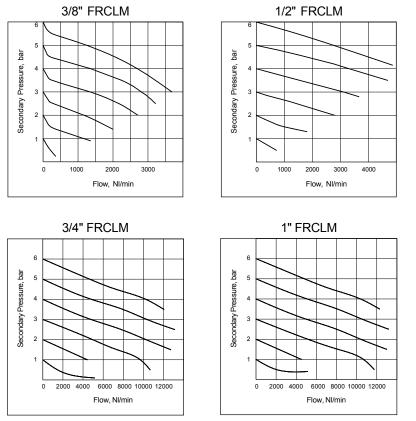


AIR PREPARATION UNITS

FRCLM with Internal Autodrain Series FRCLM1A

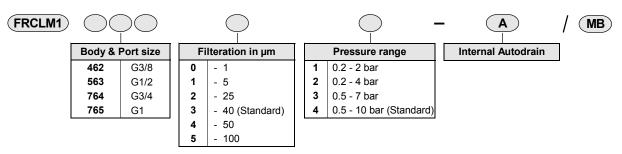
Cat No FRCLM1A - 01 - A

Flow Graphs



Flow graphs are for 40µm filterations only

How To Order



Ordering example : Filter Regulator Combination and Lubricator Modular - 3/8 size (with G3/8 port) with 5µm Filter and pressure range 0.5 - 7 bar with Internal Autodrain : Ordering No : FRCLM146213-A/MB.

If ordered as 3/8 FRCLM with Internal Autodrain, our standard model FRCLM146234-A/MB, with 40µm Filter and pressure range 0.5 - 10 bar with Internal Autodrain will be supplied.